



Table of Contents

Executive Team	5
➤ Introduction & Brief Facility Outline	6-12
➤ Maintenance Services	13
➤ Engine Shop Services	14-15
➤ Facility Safety & Security	16-17
➤ Military to Civilian Engineer Transition Program	18-19
➤ Nevada Aero Maintenance Location & Airport Data	20-24
➤ Hanger Size	25-28
➤ Airline Industry Microeconomic Environment Summery	29-35
➤ Global Aircraft Maintenance Industry Data	36-39
➤ Government & Aviation Industry Support Letters	40- 44
➤ Corporate Responsibility	45-63
➤ USA Government & NGO Awards & Endorsements	64-73
➤ Additional Data Links	74
➤ Contact information	75











Pinnacle Partners Business Overview and Strategy

At Pinnacle Partners, our key objective is to create sustainable economic value for our investors, customers and partners.

We accomplish this through the buying, leasing and selling of pre-owned aircraft, aircraft parts and jet engines.

Pinnacle Partners has strategically developed close relationships with Boeing, Airlines, Aircraft leasing companies and parts suppliers around the world.

Pinnacle Partners will be focused on expanding our aircraft maintenance service capabilities to lower costs and increase program profitability by launching Nevada Aero Maintenance, the first commercial aircraft maintenance repair and overhaul facility in Nevada. We are honored and privileged to have obtained endorsement letters from Boeing, Delta Airlines and the Nevada Governor.

Creating long-term economic growth for our customers and investors while creating sustainable humanitarian programs that positively impact communities is our passion.

Orchestrating win win solutions for our customers, partners and investors is what we do best.

\$8.+M spent in 2018 on aircraft related maintenance by Pinnacle Partners. 2017 & 2018 Credit References



May 24, 2018

To Whom It May Concern:

This letter is to confirm Aeronautical Engineers Inc. has provided Aviation parts and services for Pinnacle Partners during the year of 2017 and 2018 valued at \$2,300,000.00 USD. All invoices were paid on time or ahead of schedule.

Aeronautical Engineers Inc. values Pinnacle Partners as a customer and is ready to provide all necessary Aircraft cargo conversion kits for their growing fleet.

Should you require any further assistance, please contact me.

Sincerely,

H. Ron Simpson Controller COMMERCIALJET

Advanced MRO Solutions

Date: May 30, 2018

To Whom It May Concern:

This letter is to confirm Commercial Jet has provided Aircraft maintenance services for Pinnacle Partners during the year of 2017 and 2018 valued at \$1,700,000.00 USD. Invoices were paid on time and or ahead of schedule.

Commercial Jet values Pinnacle Partners as a customer and is ready to provide all necessary Aircraft cargo conversion and maintenance services for their growing fleet.

Should you require any further assistance, please contact me.

Barton Budman

VP Finance



June 6, 2018

To Whom It May Concern:

This letter is to confirm Voyageur Avparts Inc. has provided Aircraft Engines for Pinnacle Partners in 2018 valued at \$1,500,000.00 USD. Invoices were paid on time.

Voyageur Avparts values Pinnacle Partners as a customer and is ready to provide Aircraft and Aircraft parts support for their growing fleet.

Should you require any further assistance, please contact me.

Yours truly,

VOYAGEUR AVPARTS INC.

Larry Bayliss

Vice President & COO



Delta Material Services, LLC 1775 M.H. Jackson Service Road Atlanta, GA 30354-2574

June 11, 2018

To Whom It May Concern:

This letter is to confirm Delta Material Services has provided Aircraft and Jet engines to Pinnacle Partners during the year of 2017 and 2018 valued at \$740,000.00 USD. Invoices were paid on time.

Should you require any further assistance, please contact me.

Sincerely,

William B. Thompson

Senior Vice President, Commercial

Delta Material Services



Date: 5/22/18

To Whom It May Concern:

This letter is to confirm MAC Aerospace has provided Aircraft parts support for Pinnacle Partners during the year of 2017 and 2018 valued at over \$480,000.00 USD. Invoices were paid on time and or ahead of schedule.

MAC Aerospace is Pinnacle Partners Aircraft parts provider and their current line of credit is \$2,000,000.00.

MAC Aerospace values Pinnacle Partners as a customer and is ready to provide all necessary Aircraft parts support for their growing fleet.

Should you require any further assistance, please contact me.

Sincerely,

Jill Woychowski Accounting Department MAC Aerospace, LLC

Chill Way howski

ASCENT AVIATION SERVICES

June 11, 2018

RE: Pinnacle Partners

To Whom It May Concern:

This letter is to verify that Pinnacle Partners, based in Las Vegas, Nevada has been a longstanding customer of Ascent Aviation Services ("Ascent"). Most recently, Ascent has provided aircraft maintenance for Pinnacle Partners during the years of 2017 and 2018 valued well in excess of \$250,000.00 USD. All invoices sent to Pinnacle Partners were paid within terms and sometimes well ahead of schedule.

Ascent currently is Pinnacle Partners aircraft maintenance provider and their current line of credit for aviation services is \$250,000.00 USD. Ascent would not hesitate to increase this limit based on past performance should the need arise and we value Pinnacle Partners as a customer and we stand ready to support their future aircraft maintenance needs on their growing fleet of aircraft.

Should you require any further assistance, please contact me.

Sincerely,

David T. Querio President

(954) 684-3129 – mobile

(520) 616-5100 - office

dguerio@ascentmro.com



About Nevada Aero Maintenance Services

Nevada Aero Maintenance, the newest state-ofthe-art FAA (US Federal Aviation Administration) and EASA (European Aviation Safety Agency) approved Part 145 commercial aircraft Maintenance, Repair and Overhaul (MRO) facility in the USA.

Nevada Aero Maintenance is located at the Las Vegas McCarran International Airport, the 8th busiest airport in United States.

Nevada Aero Maintenance is the only commercial Aircraft Maintenance facility in Nevada specializing in servicing Boeing and Airbus narrow body aircraft.

Nevada Aero Maintenance has entered the global Commercial MRO market valued \$82 billion in 2019. Between 2019 and 2024, the MRO market will grow at a Compound Annual Growth Rate (CAGR) of 3.5 percent, increasing MRO spending to \$96.9 billion per year. By the beginning of 2029, MRO spending is expected to exceed \$116 billion per year.





Nevada Aero Maintenance Services

Our professional team will service a wide variety of commercial and military aircraft, including B707,

B717, B737/C-40, B757, A318, A319, A320 and A321.

Nevada Aero Maintenance services

- Modifications
 - Structural modifications in accordance with STCs
 - Passenger to freighter conversions
 - VIP interior modifications
 - Auxiliary fuel tank installations
 - Aircraft re-engine
 - Winglet installation
 - fleet standardization/interior reconfiguration & refurbishment
- In-house NDT/NDI services and inspections
- In-house DER/DAR services and certifications
- Avionics capabilities
- AOG/line maintenance/field service support
- Structural and heavy metal repair
- Aircraft painting
- Composite overhaul and repair
- Paint



Engine Shop Services

Nevada Aero Maintenance specializes in the repair and overhaul of CFM56 series engines.

Airlines spent over \$33.4 Billion globally and \$7.3 Billion in North during 2018 on engine repairs and overhauls.

Globally the engine MRO business is expected to grow 3.5% annually between 2019-2029 for a total of \$50 Billion in spending per year.

North American Spending will increase to \$10.3 Billion per year.

Engine Models:

- ➤ Phase 1: CFM International CFM56 Series/32,850+ Engines Built
- > Phase 2:V2500 Series / 6,500+ Engines Built
- ➤ Phase 3:General Electric CF34 Series / 6,700+ Engines Built



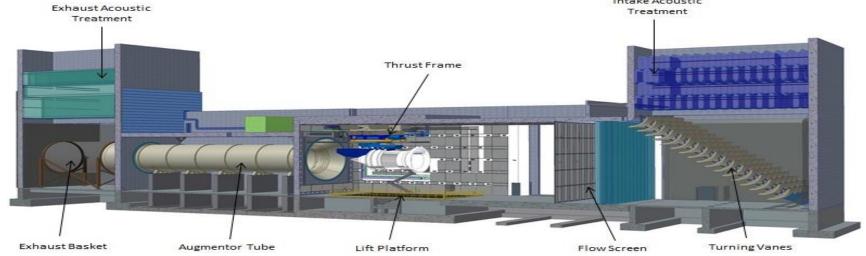


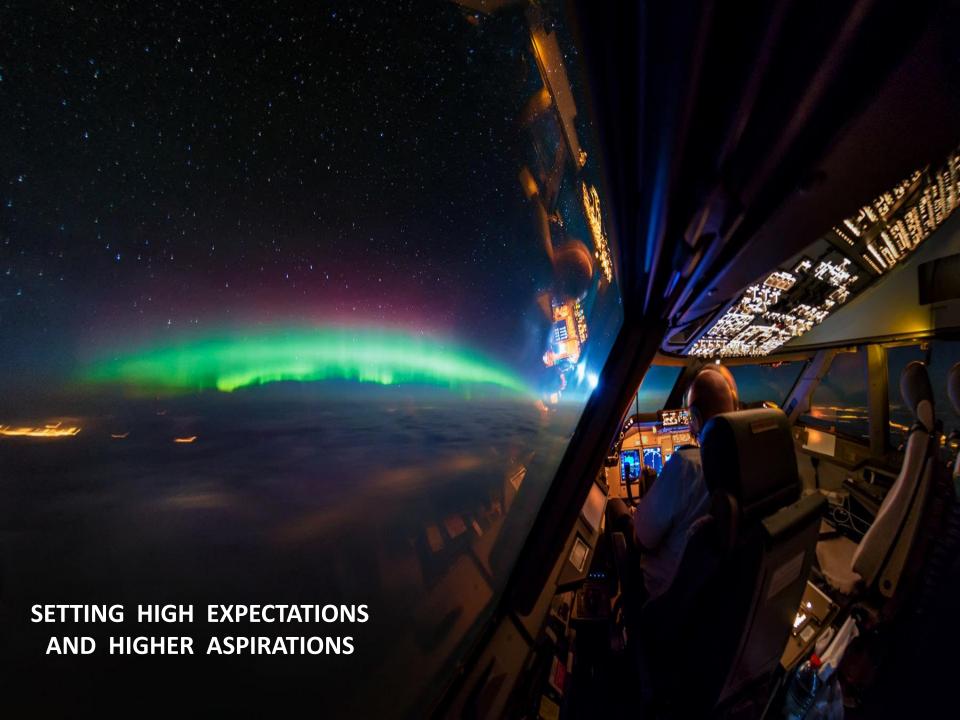
Jet Engine Test Cell

➤ All CFM56 Series Engines









Safety & Security

Nevada Aero Maintenance will implement enhanced FAA/TSA security procedures to insure a safe and secure work environment at McCarran International Airport.

All Nevada Aero Maintenance personnel, contractors and vendors will be screened and cleared by Nevada based security solutions specialist, Fingerprinting Express.



Secure Vehicle Entrance







Secure Employee Entrance





11 July 2019

To Whom It May Concern:

Ref: Nevada Aero Maintenance

Fingerprinting Express has been trusted for background checks since 2003, providing fingerprint background checks through state and FBI as well as the most comprehensive name-based criminal history background check reports available - including SCOPE, sex offender registry and terrorist lists.

Fingerprinting Express has been TSA certified processing TSA Pre, TWIC and Hazmat fingerprinting.

We are ready to provide security solutions for Nevada Aero Maintenance to insure a safe and successful working environment at the Aircraft Maintenance Repair and Overhaul (MRO) facility that will be located at McCarran International Airport.

Fingerprinting Express has four stores throughout Nevada open Monday-Saturday. We guarantee our work, have the fastest results available and the lowest rejection rates.

Warm Regards, Dave Pappas Owner

Fingerprinting Express

Military To Civilian Transition (MCT)

Nevada Aero Maintenance provides civilian Airframe & Powerplant (A&P) certification training for Nevada's Nellis Air Force personnel and Veterans. Vital on the job training and employment opportunities for United States service men and women.



Military
Civilian
Transition















McCarran International Airport – Nevada Aero Maintenance Location

McCarran International Airport (IATA: LAS, ICAO: KLAS, FAA LID: LAS) is the primary commercial airport serving the Las Vegas Valley, a major metropolitan area in the U.S. state of Nevada. It is about 5 miles (8.0 km) south of Downtown Las Vegas. The airport is owned by Clark County and operated by the Clark County Department of Aviation.

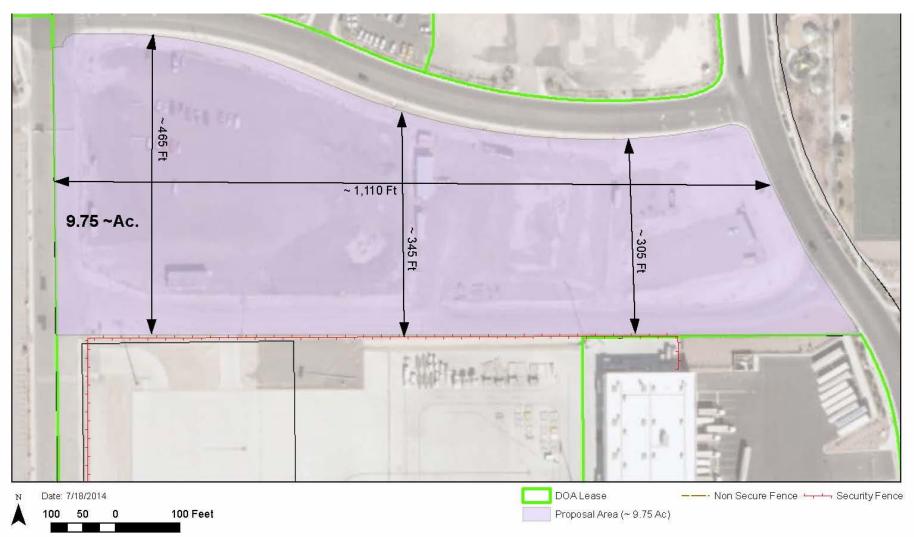
- December 2018 Average Departures: 461 commercial per day / 3,231 per week / 12,924 Month
- ➤ Total 2018 Commercial Passenger Departures: 179,819
- ➤ Total 2018 Commercial Passenger & Cargo Departures: 181,996
- ➤ Total 2018 Helicopter Departures: 45,738

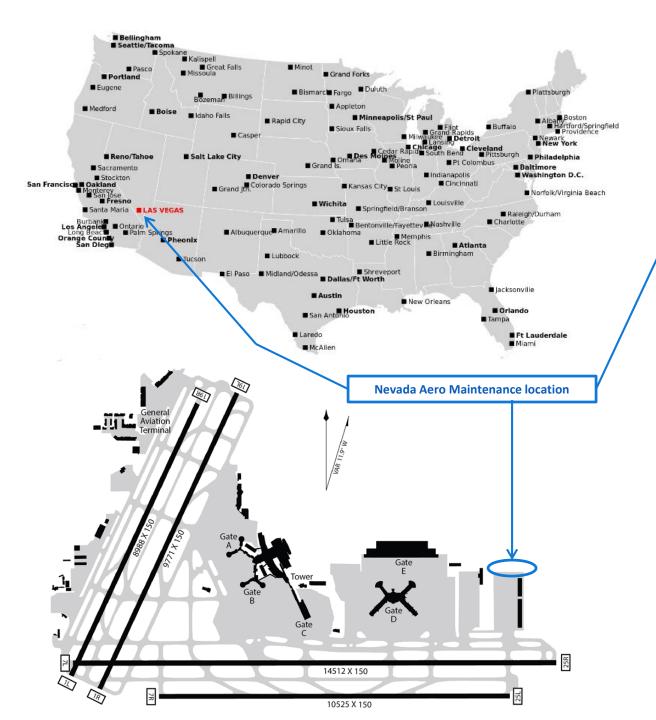
	December 2018 Average Departures per day by Aircraft manufacture model at McCarran International Airport.															
Total Narrow Body: 431.45 Total						Total W	Vide Body: 10.98 Total Regional Jet/Cor				Jet/Com	:19.16				
A318	A319	737	M80	A320	A321	757	767	A330	777	A340	747	CRJ7	E90	EM2	ERJ	Total
0	42.55	255.37	0	79.31	42.66	5.45	3.89	2.63	1.29		1.58	.32	16.96	0.20	1.87	461.60




Nevada Aero Maintenance Lot Size: 9.75 Acres











McCarran International Airport

➤8th Busiest Airport in the USA

➤27th Busiest Airport in the world.




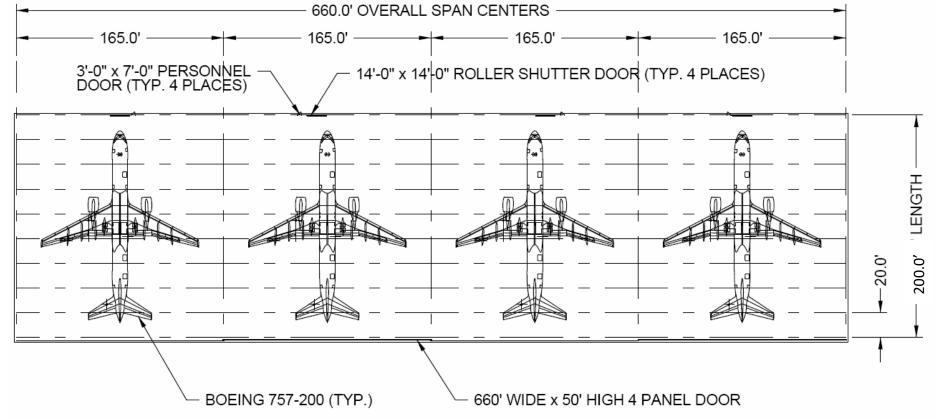
Rank USA	Airport name	Location	Traffic Passengers	Aircraft Movements	MRO / Techs Employed	Airline Aircraft#
1	Hartsfield–Atlanta International	Atlanta, Georgia	103,902,992	898,356	Delta Tech Ops/ 9,600	890
2	Los Angeles International Airport	Westchester, California	84,557,968	697,138	United Airlines / 13,000	763
3	Chicago O'Hare International	Chicago, Illinois	79,828,183	867,635	American Airlines / 5,200	957
4	Dallas/Fort Worth International	Coppell, Texas	67,092,194	672,748	American Airlines /5,200	957
5	John F. Kennedy International	Queens, New York	61,379,396 452,415		Jet Blue	253
6	Denver International Airport	Denver, Colorado	59,392,500	565,503	United Airline / 13,000	763
7	San Francisco International Airport	San Mateo, California	55,822,129	450,388	United Airlines / 2.9M Sqf	763
8	McCarran International Airport	Las Vegas, Nevada	48,566,803	541,428		
9	Seattle-Tacoma International	SeaTac, Washington	46,934,194	412,170	Delta / Alaska	890 / 330
10	Charlotte Douglas International	Charlotte, N Carolina	45,909,899	414,234	American Airlines / 5,200	957




Nevada Aero Maintenance Hangar Size

The Nevada Aero Maintenance, a 250,000 square foot hangar is capable of supporting six narrow body aircraft simultaneously, including any combination of Boeing 737 series, Boeing 757 series, and Airbus A321 series aircraft.







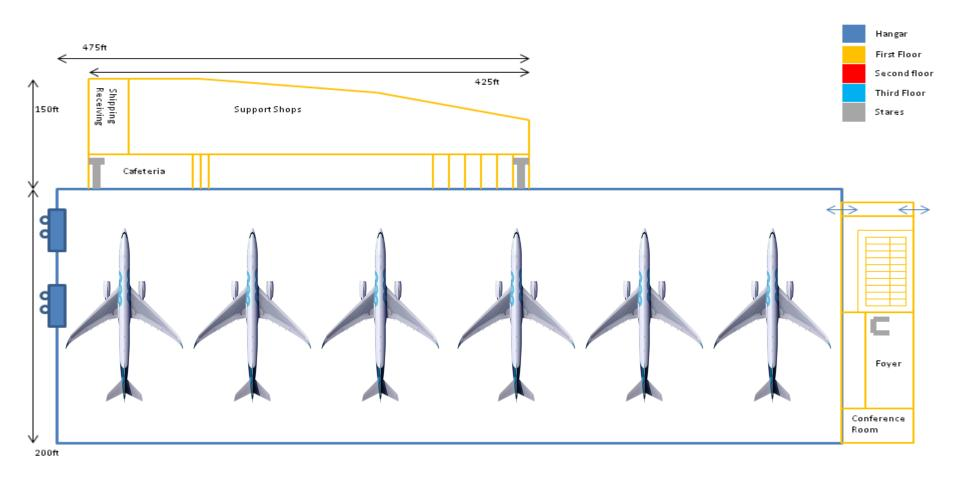
Hangar Capacity

- ➤ Six (6) Boeing 737-300 through -900 Aircraft
- **>** Six (6) A319 / A320 / A321 Series Aircraft

660ft



Integrating Safety & Integrity





Airline Industry Microeconomic Environment Summery

Airline profitability globally has been elevated to records levels with net profits surpassing 33 Billion for four consecutive years. 2019 Profits are expected to surpass \$35.5 Billion.

System-wide global commercial airlines	2013	2014	2015	2016	2017	2018E	2019F
REVENUES, \$ billion	720	767	721	709	755	821	885
% change	2.1	6.5	-6.1	-1.6	6.5	8.7	7.7
Passenger, \$ billion	537	538	509	498	534	564	606
Cargo, \$ billion	92.1	92.9	83.8	80.8	95.9	109.8	116.1
Traffic volumes							
Passenger growth, rpk, %	5.8	6.3	6.9	7.5	8.0	6.5	6.0
Sched passenger numbers, millions	3,143	3,326	3,565	3,815	4,093	4,343	4,588
Cargo growth, ftk+mtk, %	1.8	5.8	2.3	3.6	9.7	4.1	3.7
Freight tonnes, millions	51.7	54.0	54.8	57.0	61.5	63.7	65.9
World economic growth, %	2.5	2.7	2.7	2.5	3.2	3.2	3.1
Passenger yield, %	-3.9	-5.5	-11.9	-8.8	-0.8	-0.9	1.4
Cargo yield %	-4.8	-4.7	-11.9	-6.9	8.1	10.0	2.0
EXPENSES, \$ billion	695	731	659	649	697	765	825
% change	1.1	5.3	-10.0	-1.5	7.5	9.8	7.8
Fuel, \$ billion	230	224	174	135	149	180	200
% of expenses	33.2	30.6	26.4	20.8	21.4	23.5	24.2
Crude oil price, Brent, \$/b	108.8	99.9	53.9	44.6	54.9	73.0	65.0
Jet kerosene price, \$/b	124.5	114.8	66.7	52.1	66.7	87.6	81.3
Fuel consumption, billion gallons	74	77	81	85	90	94	97
CO2 emissions, million tonnes	710	733	770	811	859	895	927
Non-fuel, \$ billion	464	507	485	514	548	586	625
cents per atk (non-fuel unit cost)	41.6	43.1	38.7	38.6	38.8	39.2	39.7
% change	-3.2	3.7	-10.2	-0.4	0.5	1.0	1.5
Capacity growth, atk, %	4.5	5.4	6.3	6.4	6.1	5.8	5.1
Flights, million	32.0	33.0	34.0	35.2	36.4	38.1	39.8
Break-even weight load factor, %	65.2	64.8	61.9	62.0	63.9	64.6	64.8
Weight load factor achieved, %	67.6	67.9	67.7	67.7	69.2	69.3	69.5
Passenger load factor achieved, %	79.6	79.8	80.4	80.5	81.5	81.9	82.1
OPERATING PROFIT, \$ billion	25.3	35.5	62.0	60.1	57.8	55.8	59.8
% margin	3.5	4.6	8.6	8.5	7.7	6.8	6.8
NET PROFIT, \$ billion	10.7	13.8	36.0	34.2	37.7	32.3	35.5
% margin	1.5	1.8	5.0	4.8	5.0	3.9	4.0
per departing passenger, \$	3.4	4.2	10.1	9.0	9.2	7.4	7.7
RETURN ON INVESTED CAPITAL, %	4.8	5.9	9.7	9.7	9.2	8.6	8.6



Airlines based in North America continue to generate the majority of the global net profits

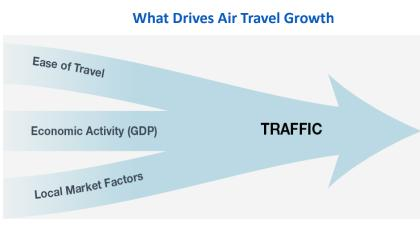
System-wide global commercial	IT mare	margin % royanus													
airlines	EBIT margin, % revenues								Net profit, \$ billion						
	2013	2014	2015	2016	2017	2018E	2019F	2013	2014	2015	2016	2017	2018E	2019F	
Global	3.5%	4.6%	8.6%	8.5%	7.7%	6.8%	6.8%	10.7	13.8	36.0	34.2	37.7	32.3	35.5	
Regions															
North America	6.8%	9.1%	14.4%	13.7%	11.0%	9.8%	10.0%	7.4	11.1	21.7	17.0	18.7	14.7	16.6	
Europe	2.0%	3.1%	5.5%	6.1%	6.9%	6.0%	5.6%	1.0	1.9	7.1	8.5	8.2	7.5	7.4	
Asia-Pacific	2.9%	2.4%	6.9%	7.4%	6.7%	6.1%	6.1%	2.3	0.5	7.5	7.4	9.9	9.6	10.4	
Middle East	0.9%	3.0%	6.3%	2.2%	1.5%	1.2%	1.4%	0.3	1.1	2.1	1.3	0.7	0.6	0.8	
Latin America	2.2%	5.0%	5.0%	5.6%	6.9%	5.6%	5.7%	0.2	0.1	-1.6	0.4	0.5	0.4	0.7	
Africa	-0.5%	-2.7%	-2.1%	1.1%	0.8%	0.6%	0.6%	-0.5	-0.9	-0.8	-0.4	-0.3	-0.4	-0.3	



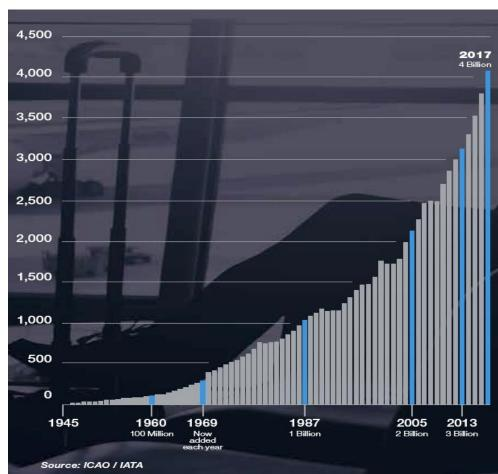


Air Travel Growth

Air travel has proven to be a resilient market, and robust growth is expected to continue in the future. As the industry has evolved from its infancy in the 1940s through the dawn of the jet age, the number of passengers traveling annually has grown from about 100 million in 1960 to just over 1 billion in 1987. It took 18 years to double to 2 billion passengers, only 7 more years to grow to 3 billion and surpassed 4.350 billion in 2018. The upward trajectory is expected to continue, especially in the regions such as China, India, and Southeast Asia as these economies expand and more people choose air travels.







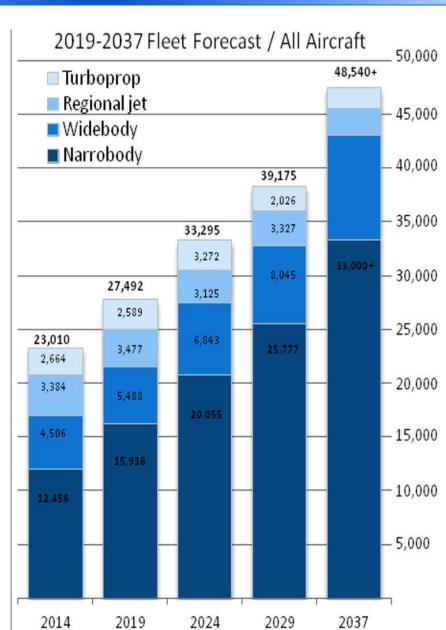
Aircraft Demand & Growth Forecast

As of 2019, there are approximately 27,492 active civil transportation aircraft around the globe.

The global turbine-powered air transportation fleet is expected to grow to an astonishing 32,906 aircraft by 2024 and upwards to 48,540 by 2037, a 6.1 trillion dollar market value.

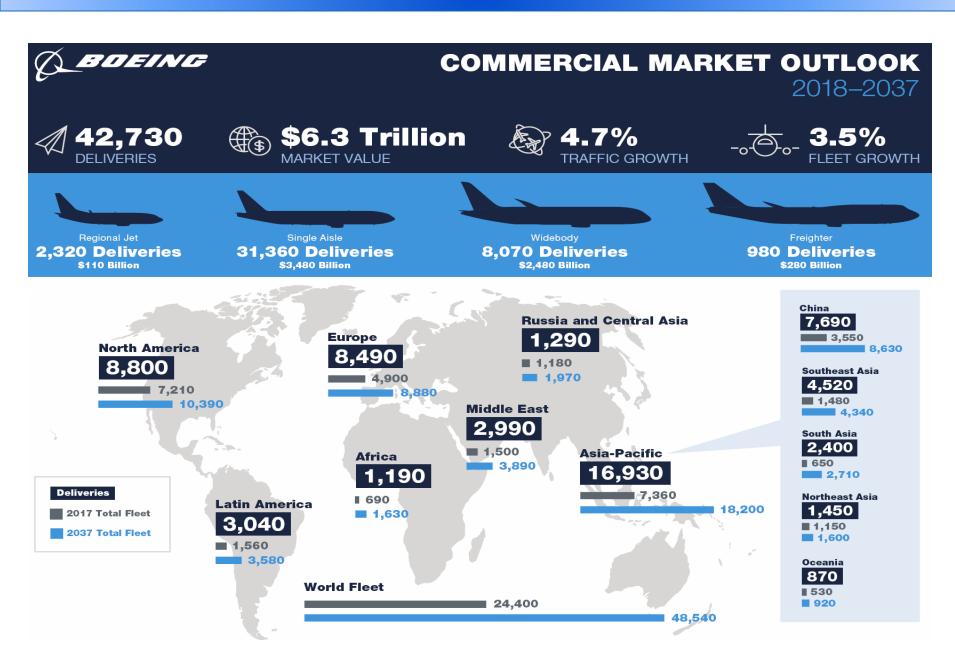
Narrow bodied aircraft being the majority of the market requirement. 58% in 2019 to 66% by 2029

Of the 27,492 aircraft flying around the globe daily, nearly one-third of this fleet is based in North and South America, with 25% of the fleet located in Western and Eastern Europe.





The Boeing Company 2018-2037 Fleet Forecast Report



2019-2029 Fleet Forecast Report By Region / All Aircraft Size

Region	Africa	Middle East	Asia Pacific	China	India	Latin America	North America	Eastern Europe	Western Europe	Total World
Market growth rates										
World economy (GDP)	3.9%	4.8%	4.4%	5.9%	1.2%	2.4%	2.0%	1.7%	3.0%	2.8%
Airline traffic (RPK)	5.7%	6.2%	5.9%	7.8%	2.0%	4.0%	3.1%	3.8%	5.9%	4.7%
Fleet Growth Rates										
2019-2024	1.5%	5.0%	4.9%	9.6%	12.1%	2.7%	1.3%	2.6%	2.7%	3.9%
2024-2029	1.8%	4.4%	3.4%	6.2%	7.7%	3.4%	1.6%	1.7%	2.3%	3.3%
2019-2029	1.6%	4.7%	4.2%	7.9%	7.9%	3.0%	1.4%	2.1%	2.5%	3.6%
2019 Fleet										
Narrowbody	460	564	2,152	2,819	460	1,085	4,208	896	3,294	15,938
Widebody	179	781	1,383	414	67	177	1,277	153	1,057	5,488
Regional Jet	159	66	220	143	4	273	1,905	241	466	3,477
Turbo Prop	327	29	655	-	73	239	643	124	502	2,589
Total	1,125	1,440	4,410	3,376	604	1,771	8,033	1,414	5,319	27,492
2029 Fleet Forecast										
Narrowbody	749	906	3,803	6,146	1,117	1,582	5,493	1,169	4,752	25,777
Widebody	340	1,278	1,817	780	149	364	1,694	240	1,383	8,045
Regional Jet	73	47	415	261	13	277	1,624	252	365	3,327
Turbo Prop	163	46	594	22	208	164	436			2,026
Total	1,325	2,277	6,629	7,209	1,547	2,387	9,247	1,743	6,811	39,175



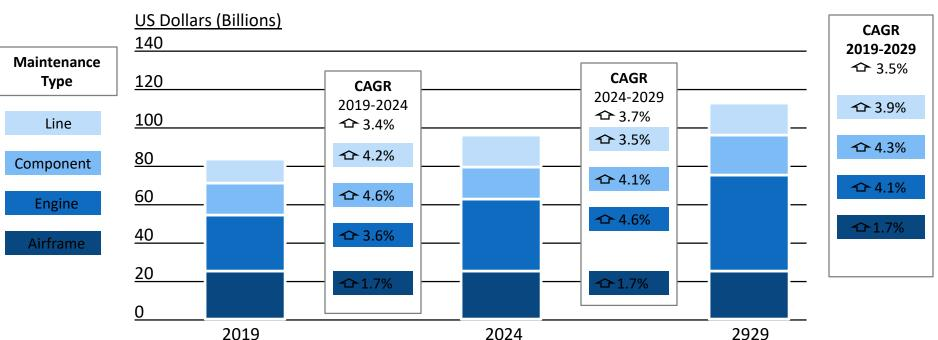
Global Aircraft Maintenance Industry Data

The commercial aircraft MRO market is valued to be around \$82 billion in 2019.

Between 2019 and 2024, the MRO market will grow to \$96.9 billion in spending per year.

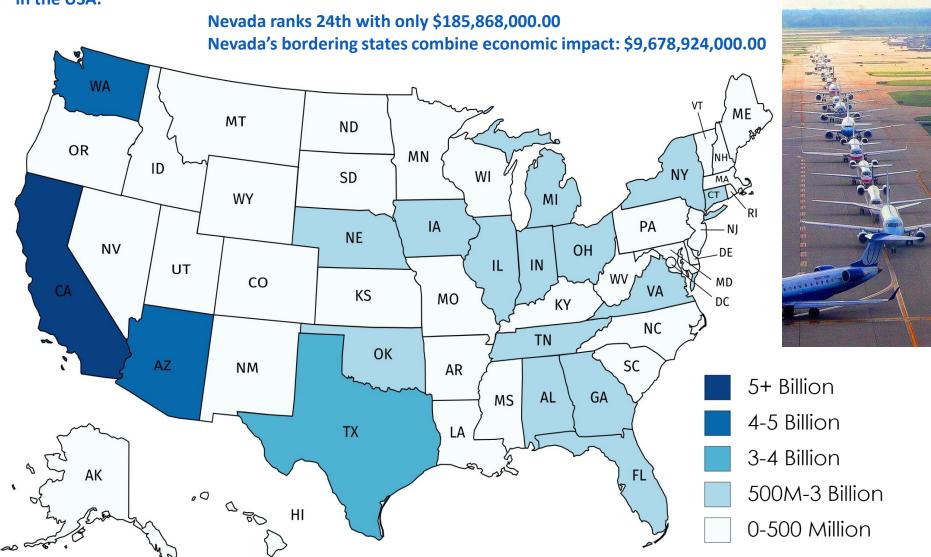
By the beginning of 2029, MRO spending is expected to total \$116 billion per year.





2018 US Civil Aviation MRO Economic Impact by State

The US civil aviation maintenance industry generates \$47 billion in economic activity. California's \$5 Billion and Washington States \$4.1 Billion generate the most economic activity followed by Arizona (\$4.1B), Texas (\$3.4B), Connecticut (\$2.9B), and Florida (\$2.6B); together, these six states generate over 48% of the total economic activity in the USA.



2018 US Civil Aviation **Employment numbers by State**

WA

ID

OR

МТ

WY

ND

SD

NE

MN

IA

WI

The US civil aviation maintenance industry employs nearly 279,000 workers.

At the state level, the FAA estimates California, Texas, Florida, Georgia and Washington represent just over a combined 41 percent of the total US civil aviation maintenance employment with close to 115,000 employees; the top ten states represent **63** percent of total US employment.

Nevada ranks 23rd with only 1,403 employed.

NUMBER OF EMPLOYEES

35,000

30,000

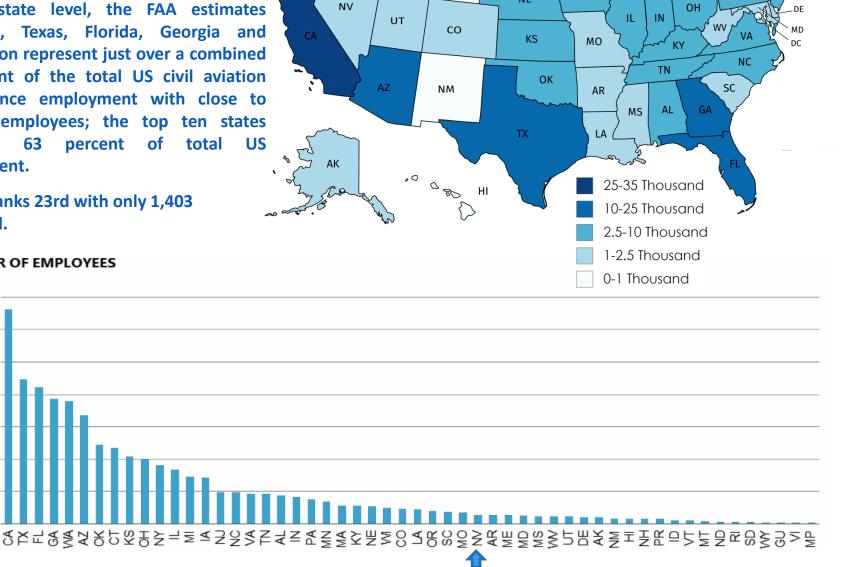
25,000

20,000

15,000

10.000

5.000





Government & Aviation Industry Support Letters



- Integrating Safety & Integrity
- > Pinnacle Partners trusted and endorsed by Boeing, the largest Aircraft manufacture in the world
- **→** Pinnacle Partners trusted and endorsed by the Nevada Governor
- ➢ Pinnacle Partners trusted and endorsed by Delta Airlines, the second largest Airline in the world with over 900 aircraft in daily operations



Nevada Governor Endorsement





3rd from Left: Nevada Governor Steve Sisolak

----- Original Message -----

Subject: RE: Nevada Aero Maintenance

From: Melanie Sheldon < msheldon@diversifynevada.com >

Date: Tue, June 25, 2019 10:38 am

To: "alden@pinnpart.com" <alden@pinnpart.com>, Ash Azmak

<aazmak@diversifynevada.com>

Dear Alden,

I am pleased to provide The Nevada Governor's Office of Economic Development's (GOED) letter of support for the Nevada Aero Maintenance project.

Have a great day and feel free to reach out with any questions.

Kind regards,

Melanie Sheldon

Director of Business Development

Nevada Governor's Office of Economic Development

555 E. Washington Ave., Suite 5400, Las Vegas, NV 89101

Main: (702) 486-2700 Office: (702) 486-2702

Cell: (702) 526-0772 msheldon@diversifynevada.com

www.diversifynevada.com

Nevada Governor's Office of

ECONOMIC DEVELOPMENT

Empowering Success

Follow us:





Nevada Governor's Office of

ECONOMIC DEVELOPMENT

555 E. Washington Avenue, Suite 5400, Las Vegas, NV 89101 702.486.2700 • www.diversifynevada.com

June 25, 2019

Mr. Alden Kawika Crowley Pinnacle Partners 9811 West Charleston Blvd Suite 2-502 Las Vegas, NV 89117

Dear Mr. Crowley,

I am pleased to learn about your Maintenance, Repair, and Overhaul (MRO) facility project to be based in Nevada. I sincerely appreciate your interest in bringing this exciting project to the state. The Nevada Governor's Office of Economic Development is committed to fostering economic growth and diversity across a variety of Industry Sectors, including Aerospace and Defense.

Our office looks forward to working with your company as part of Nevada's growing economy. We stand ready to address any questions and comments you may have.

Should you have any questions please feel free to contact me on 702 486 2702.

Yours sincerely,

Kristopher Sanchez Interim Executive Director

Nevada Governor's Office of Economic Development

Steve Sisolak, Governor Kristopher Sanchez, Interim Executive Director Empowering Success

Boeing Endorsement



Founded	July 15, 1916; 102 years
Headquarters	Chicago, Illinois
Production output	•806 commercial aircraft (2018) •96 military aircraft (2018) •2 satellites (2018)
Revenue	US\$101.127 billion (2018)
Operating income	US\$11.987 billion (2018)
Net income	US\$10.460 billion (2018)
Total assets	US\$117.359 billion (2018)
Total equity	US\$410 million (2018)
Number of employees	153,027 (January 1, 2018)



Alden Crowley has developed close relations with many Executives within the Boeing Company.



he Boeing Company O. Box 3707 MC 21-93 Seattle, WA 981242207

June 7, 2019'

Dear Pinnacle Partners,

The Boeing Company Global Services encourages the development of a vibrant and rich aviation landscape and support your effort in the creation and establishment of a new MRO facility in Nevada.

We hope in the future to be a business associate to Nevada Aero Maintenance and support your endeavor in repairing and maintaining Boeing aircraft.


Sincerely, Jeni J. Blims

Jeri Blevins Material Services Sales Director

Cell: 408.690.7921

Boeing Global Services

Jeri.l.blevins@boeing.com



Delta Airlines Endorsement





Delta Company Data

Founded	May 30, 1924; 95 years ago
Commenced operations	June 17, 1929
Fleet size	885 (As of 31 March 2019)
Destinations	325 (As of 31 March 2019)
Headquarters	Atlanta, Georgia, U.S.
Revenue	\$44.438 billion (2018)
Operating income	\$5.264 billion (2018)
Net income	\$3.935 billion (2018)
Total assets	\$60.270 billion (2018)
Employees	86,564 (2018)



Delta Material Services, LLC 3700 Southside Industrial Way SE Atlanta, GA 30354-2574

June 19, 2019

Alden Crowley CEO

Pinnacle Partners

Nevada Aero Maintenance

Dear Alden,

Delta Material Services is prepared to provide material support to Nevada Aero Maintenance MRO activities.

We look forward to establishing a long term business relationship with Nevada Aero Maintenance.

Kind Regards,

William Thompson

Senior Vice-President Commercial

Nellis Air Force Base Support Letter



Above: Nellis Air Force Base Commanders Chalet / 3rd from the Right: Lt. General Jay B. Silveria United States Air Force

Letter Pending









Nevada Aero Maintenance Social Responsibility

Utilizing Relationships and Resources to Maximize Impact.

Nevada Aero Maintenance aims to be respected by humanity, live up to its promises, be sound and trustworthy, fulfill its social responsibilities and make a contributions to society. Pinnacle Partners and its employees will continue contributing to sustainable positive growth for local Nevada communities as well as for families in need around the world.

Nevada Aero Maintenance is able to maximize its social responsibility impact by partnering with Another Joy Foundation and combining resources in the aviation and NGO industry. This collaboration provided the opportunity to deliver over 100 tons of aid to children and families in 2018 valued at over \$5.M.

This is a testament to the Nevada Aero Maintenance business ethics and policies.

Pinnacle Partners, Nevada Aero Maintenance & Another Joy Foundation donated and orchestrated over 5,000 hours of community Service in 2018.

Imagine what will be accomplished for humanity as Nevada Aero Maintenance gains altitude





2018 Over 75 Tons of Aid delivered to Puerto Rico



2018, over 55,000 items of new women's clothes valued at over \$2.5 Million USD donated to Nevada shelters.







10,000+ items of new clothes donated to Shade Tree.





In cooperation with the Las Vegas Metro Police Department Foundation 10,000+ items of new clothes donated to the Las Vegas SafeNest

















In cooperation with the Las Vegas Metro Police Department Foundation 5,000+ items of new clothes donated to the Las Vegas Homeless Resources Center







In cooperation with the Las Vegas Metro Police Department Foundation 10,000+ items of new clothes donated to the Las Vegas Rescue Mission

















Origins of Another Joy Foundation

Another Joy Foundation is a 501(c)(3) non-profit organization with headquarters in Las Vegas, Nevada. Another Joy Foundation was founded in 2008 by Alden Crowley CEO of Nevada Aero Maintenance. By utilizing resource in the Aviation and NGO industry, Another Joy Foundation is able to maximize program impact.

Another Joy Foundation provides vital educational material and life-altering supplies to lower income schools within the United States.

Globally, Another Joy Foundation provides life saving medicine, toys, and economy building tools to third world countries.

Another Joy Foundation was created by aviation professionals to utilize resources in the aviation industry to transport toys and humanitarian aid to the less fortunate at no cost.

Another Joy Foundation and its partners have transported over 400 tons of humanitarian aid to children and families in need valued at over \$150M.

Thousands of lives are being saved and positively impacted.

Click on logo to be Directed to website











Another Joy Foundation Programs with Legendary Boxer Manny Pacquiao













In cooperation with the Pacquiao Foundation, 15 tons of aid was delivered to children in the Philippines.

- **▶1.2 Million Prenatal vitamins**
- **≥10,000** toys
- **▶10,000** children books
- **≥3,000** education math kits



Another Joy Foundation is a proud supporter of the Nellis Air Force base men, women and children. Another Joy Foundation has been involved with over a dozen programs that provided books, math kits, educational supplies and food to Nellis Air Force Base events and schools.



Above: Nellis Air Force Base Commanders Chalet / 3rd from the Right: Lt. General Jay B. Silveria United States Air Force



LOMIE G. HEARD ELEMENTARY SCHOOL

42 BAER DRIVE NAFB, LAS VEGAS, NEVADA 89115

Telephone (702) 799-4920 Fax 799-4926 "Where Learning Takes Flight"

March 20, 2015

Re: Another Joy Foundation (AJF)

On behalf of the students, faculty and staff at Lomie G. Heard Elementary School, we would like to extend a heartfelt thank you the thousands of books and educational materials donated to our school in 2014.

We appreciate that you chose our school to give such a worthy donation. Our students and families have expressed their sincere appreciation on how grateful they are to have this community to help to make a difference their lives.

The books were used to enrich our teacher's classroom libraries and provide additional reading materials for our students. AJF is a vital asset to our Las Vegas community. Thank you for your support.

Thank you Sincerely,

Mrs. Kori Deal Principal

Pamela Goynes-Brown Assistant Principal

Boeing & Another Joy Foundation Humanitarian Lift Programs







1,000 blankets
loaded on a new
Thai Airways Boeing
777-300ER and
transported to
children in Thailand.





Boeing, Another Joy Foundation and Boeing customers have join hands to transport over 150 tons of humanitarian aid and toys to less fortunate children and families. Thousands of lives around the world are being saved and positively impacted.





Above: Lukman Faily, Iraqi Ambassador to the USA



















Education Initiatives

Over 2.5 Million Books and educational kits donated to Nevada schools, NGO's and teachers since 2012.

Over 3.5 Million books delivered World Wide.





Clark County School District Trustees



March 24, 2015

TO WHOM IT MAY CONCERN

Dear Another Joy Foundation,

Thank you for the 950,000 books and educational material, along with the 400,000 dollars worth of vegetable seed packets, donated to us in 2012-2013.

The books were used for our English Language Learners programs in Clark County.

Another Joy Foundation (ANJ) is a vital asset to our Las Vegas community. Thank you for your support.

Marmost reserve

Hergit\"COCO"\LLenas

Director of Family Literacy & Outreach

4350 South Maryland Parkway, Las Vegas, NV 89119

Phone: 702-799-1042 x 7412

Fax: 702-799-5247



Over 50,000 Books & Educational Kits donated Native American Schools









GWE SPO:JA YIWO Department of Hualapai Education & Training

P.O. BOX 179 460 HUALAPAI WAY PEACH SPRINGS, AZ 86434-0179 PHONE: (928) 769-2200 • FAX (928) 769-1101

Another Joy Foundation 2629 E. Craig Rd., Suite F North Las Vegas, NV 89030

Dear Mr. Alden Crowley,

Thank you for your donation of books to the youth of the Hualapai Tribe in Peach Springs, AZ.

We have limited funds to buy books for our local library and we know that our Peach Springs School District needs library books also. We will share the donated books with the Hualapai Headstart Program and the Daycare Center, and the Boys and Girls Club.

We are encouraging literacy among our families and this is the right time for our tribe to receive these books.

May the Creator bless you and your foundation.

Sincerely,

Lucille J. Watahomigie, Director

Gwe Spo:Ja Yiwo

Department Of Hualapai Education & Training

P.O. Box 179

460 Hualapai Way

Peach Springs, Az 86434-0179

Phone: (928)769-2200 Fax: (928)769-1101 email: lwatahomigie@hualapai-nsn.gov

US Government & NGO Awards & Endorsements




2018 AAG Las Vegas Community Spirit Award





Above 3rd from Left: Governor Steve Sisolak

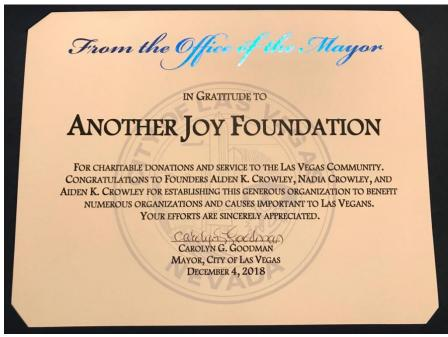






2018 Certificate of Appreciation from Las Vegas Mayor Carolyn Goodman







Las Vegas Metro Police Department Community Engagement Appreciation Award













2015 Red Cross International Service Award











United States Congress

Representative Joe Heck

Certificate of Special Recognition

Another Joy Houndation

In honor of receiving the


American Red Cross Everyday Heroes Award International Service

Thank you for brightening the education of children around the world.

Heroes like you make Southern Nebuda a great place to live.

October 28, 2015

Joe Heck, A.B.











American Red Cross

EVERYDAY HEROES AWARDS

Ordinary People. Extraordinary Acts.



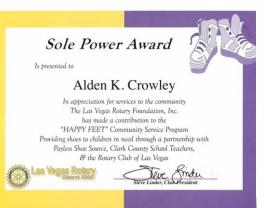
International Service

Another Joy Foundation

PRESENTED BY American Red Cross

2015 Rotary Foundation Paul Harris Fellow Award









LIGHT UP ROTARY

DECEMBER 11, 2014

TODAY'S PROGRAM

ALDEN K. CROWLEY

PRE SEZ

CALENDAR / WILD CARD

SANTA CLOTHES POSTER

SCRIBE

KIWANIS VS ROTARY

ROTARY PARTY PICS



Don't miss
The December Issue of





FOUNDER ANOTHER JOY FOUNDATION



Another Joy Foundation provides vital educational material and life-altering supplies to lower income schools within the United States.

Globally, we provide life saving medicine, toys, and economy building tools to third world countries.

Photos of recent programs are on Another Joy Foundation Facebook.

Working in the aviation industry, I am blessed to have the privilege to travel around the world. In 2006, I delivered an empty Boeing 737 commercial aircraft to Cambodia. Only myself and two pilots were on board the aircraft.

Each time I enter a new Country I make sure that I put time aside to visit historicalsities. I have visited over 40 countries, seen many different things, but I have never experienced nor had the opportunity to connect emotionally with the children that I was able to spend time with in some of the villages in Cambodia. It inspired me and made me come to the realization that the next aircraft that I deliver will not be empty!

When I got home from Cambodia, I shared this idea with my wife Nadia and family. Knowing how fortunate our child is, seeing how our son is so blessed in every aspect of his life, we wanted to share his Joy with other children around the world. That's what stirred up a passion to dedicate countless hours to positively impact as many unfortunate children and families as we could.

Join our mission!

Quote

"Lets spend a moment together to create life lasting change for others" By: Alden Kawika Crowley



Rotary At A Glance

Rotarians Members - 1,214,714, Clubs - 34,216; Districts - 538; Countries - 200+; Rotaractors Clubs - 18,724, Members - 204,102; Countries - 162 Interact Clubs - 13,732; Members - 315,805°; Countries - 132 Rotary Community Members - 165,807+; Corps - 7,209; Countries - 77





- 1. Nevada Aero Maintenance Executive Bio's
- 2. Nevada Aero Maintenance Business Plan
- **Nevada Aero Maintenance Economic Feasibility Report Bombardier CRJ200 / N859AS Passenger to Cargo Conversion Program outline** VIII - 11111111 BOEING

